




# **MODEL WORKSHEET-1**

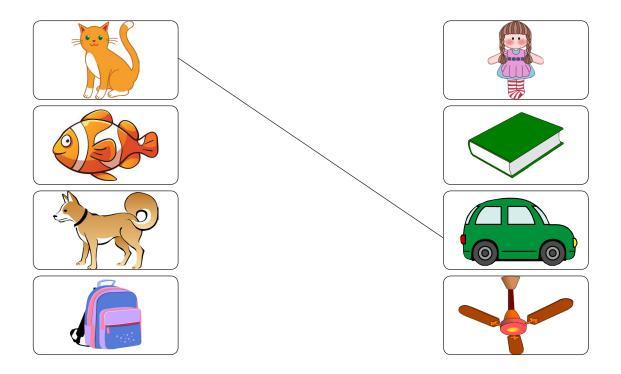
# UKG

#### I. Observe the following picture and say the answers.

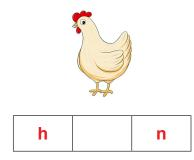
- 1. Name the birds on the tree.
- 2. Who is in the front of the procession?
- 3. Who is in the middle?
- 4. What is the colour of the flag?
- 5. What is the boy doing?

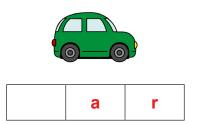


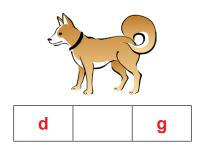
II. Connect the pictures with the same beginning sounds. One is done for you.



## III. Find the missing letters







# IV. Connect the words with suitable pictures

сар

sun


leg


cup

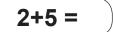



# V. Which figure gives the correct answer? Tick on it.


5+4 =






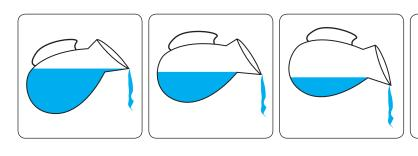




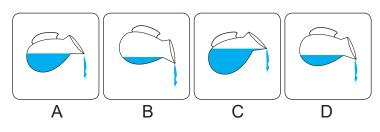




### VI. What comes next?















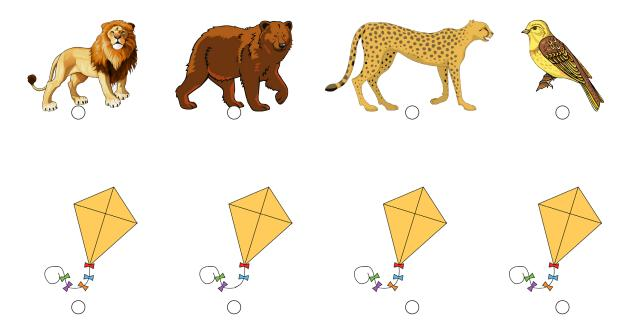




С

D

#### VII. Odd one out. One is different from others. Tick on it



## VIII. Tick on the biggest number in the following



### IX. Tick on the smallest number in the following

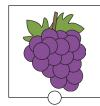


### X. What replaces the question mark?



# XI. Tick on the matching figure








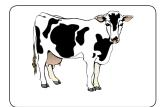







#### I. Connect the images with their names







**HORSE** 

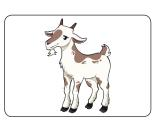
COCK

**DUCK** 


HEN

COW

**GOAT** 









### II. Look at the following picture and answer the questions.

- 1. How many birds are there?
- 2. Which bird is on top of the tree?
- 3. Name four animals in the picture
- 4. Where is the ball?
- 5. What is the colour of the parrot?
- 6. What are the girls doing?
- 7. How many children are sitting under the tree?



### III. Fill in the blanks



# IV. Cross matching. Connect the matching figures.









### V. Tick on correct image

1. Running







2. Writing







## VI. Which figure gives you the correct number?

















### VII. Odd one out. One is different from others. Which one?

1.



















3.





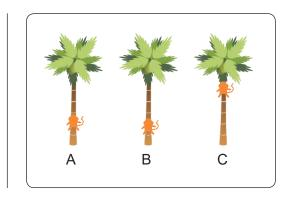




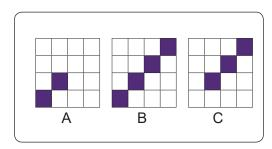
### VIII. What comes next?



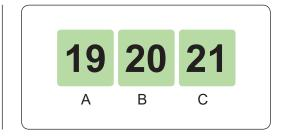




2.



<sup>3.</sup> 14 16 18 ?




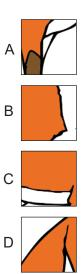
### IX. Tick on the smallest number in each set





# X. What replaces the question mark?







# **MODEL WORKSHEET -3**



#### I. Look at the following picture and answer the questions that follow.

- 1. What are the boys doing?
- 2. How many puppies are there in the picture?
- 3. What is the colour of the flag?
- 4. Who is sitting under the tree?
- 5. How many girls are sitting?



#### II. Connect the animals to their living places










**KENNEL** 

WEB


**BURROW** 

SHED

## III. Let's write t5he missing letters



#### **IV. Addition**




### V. Complete the boxes



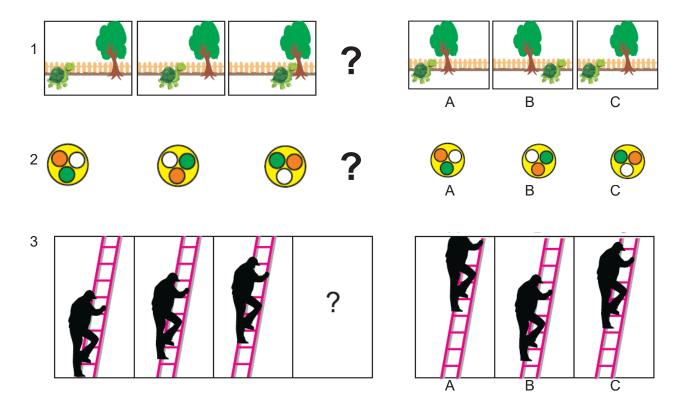
# VI. Tick on the non-living things



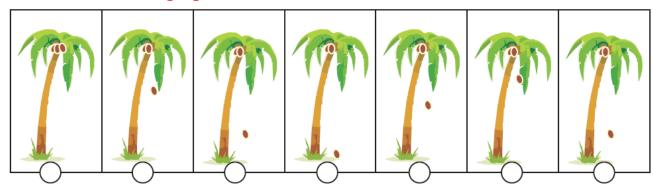
# VII. Let's connect the matching images



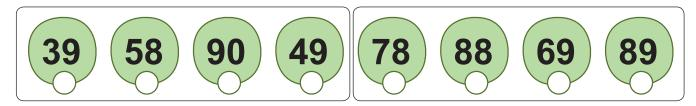
VIII. What comes next?



### IX. Two of the following figures are similar. Tick on them



# X. Tick on the biggest number




#### XI. Tick on the smallest number

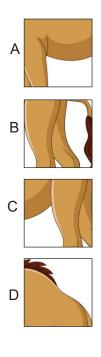


#### XII. Odd one out. One is different from others. Tick on it.




### XIII. What replaces the question mark?





# XIV. Tick the correct word for the pictures









# **MODEL WORKSHEET-4**


# UKG


I. Look at the following picture and answer the questions that follow.



- 1. Who is climbing on the tree?
- 2. How many white coloured flowers are there?
- 3. Which animal is behind the elephant?
- 4. Bird is an animal. How many animals are there in the picture?
- 5. Recite 4 lines of any rhyme.

#### II. Cross Matching. Match the animals with their parts..





### III. Write the names of the following in lower case letters








IV. Tick on the correctly spelt object.









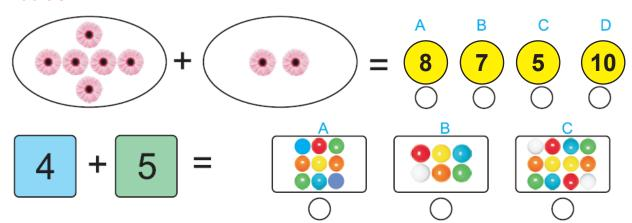
het

kar

sun

and


V. Addition




VI. Complete the boxes



VII. Read the words and tick on the correct picture



### VIII. Let's connect the matching figures



## IX. Which are the two living things. Tick on them.



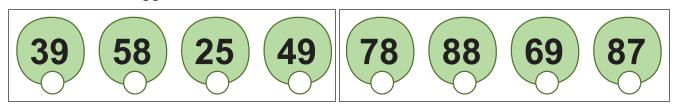
X. Write the number name of 8

.....

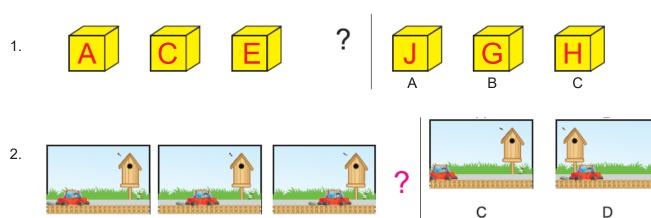
#### XI. Write the number **EIGHTEEN**



## XII. Tick on the biggest number in each set



### XIII. What comes next? Tick on the convert options




3

4

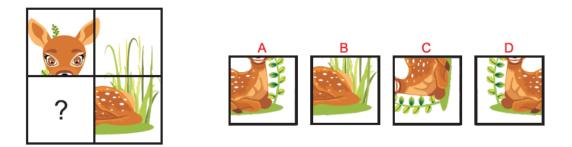
XIV. One figure is different from others. Tick on it

2

1



XIV. What replaces the question mark?




XV. Tick on the similar ones






I. Look at the following picture and answer the questions that follow.




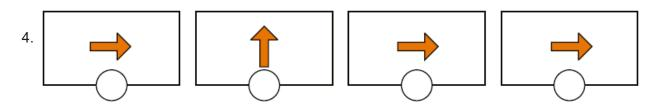
- 1. Name the birds in the picture
- 2. How many animals & birds are there?
- 3. What is the parrot doing?
- 4. Who is sitting on the elephant?
- 5. Name the non-living things in the picture
- 6. Recite four lines of any rhyme in your mother tongue
- 7. Recite four lines of any rhyme in English

## II. Cross Matching. Connect those which are similar in some way




### III. Odd one out. One is different from others, tick on it .





### IV. Write the names of the following in lower case letters





V. Write the number name of 7

.....

VI. Write the number **SIXTEEN** 



### VII. Tick on the correctly spelt word



K



SHIP

BOLL



APLE

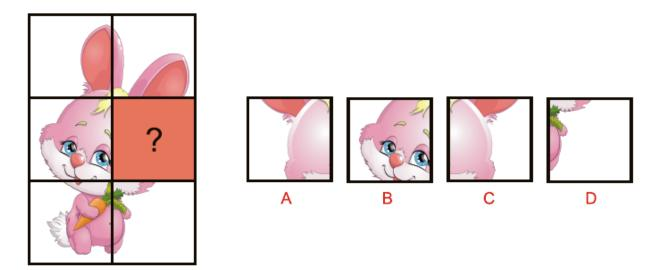
VIII. Which is the biggest number among the following? Tick on it



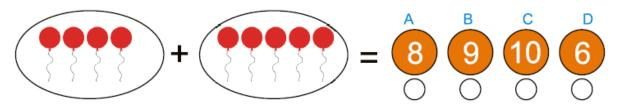
IX. Which is the smallest number among the following? Tick on it



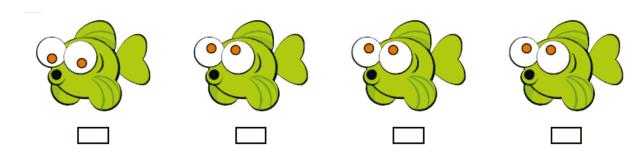
### X. What replaces the question mark?



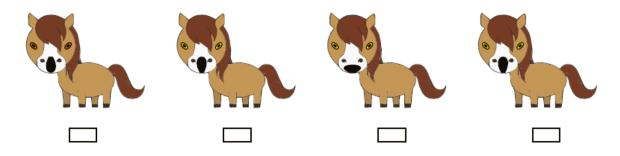
# XI. Which gives the correct answer? Tick on it




# XII. One figure is different from others. Tick on it



### XIV. Two of the objects are similar. Tick on them



# XV. Write the missing number in each set





# **MODEL WORKSHEET-6**



### I. Say the names of the following in English.



#### II. Say the names of any two fruits from the following









### III. See the pictures and answer the questions

- 1. Who is climbing on the tree?
- 2. Who is sitting on the tree?
- 3. Who is swimming?
- 4. Who is under the tree?
- 5. Who is jumping?







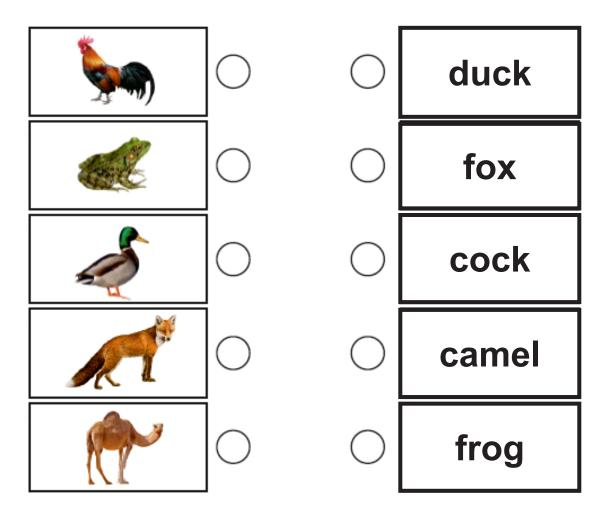





### IV. How many flowers are there?




### V. Connect the pictures with their names



VI. Odd one out. One is different from others. Tick on it

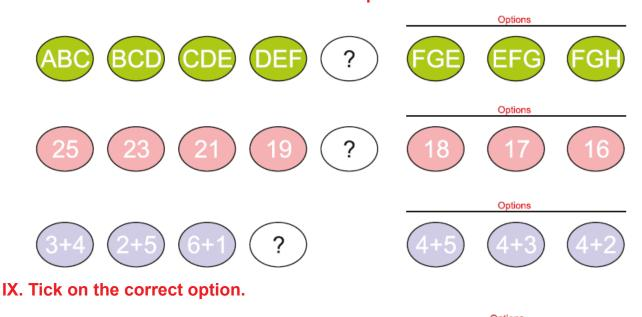


### VII. Connect the animals with their body parts



### VIII. What comes next? Tick on the correct option.

5+4 = .....



8

9

## X. Which is correctly written? Tick on it.



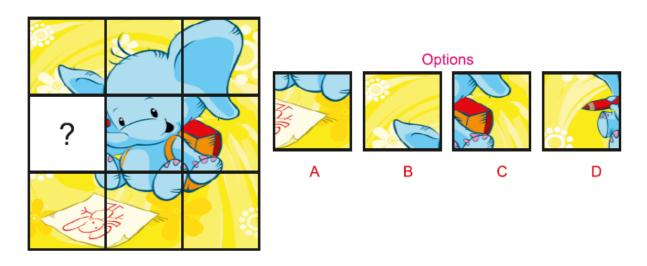
### XI. Which is the smallest number among the following? Tick on it



### XII. Write the names of the following?

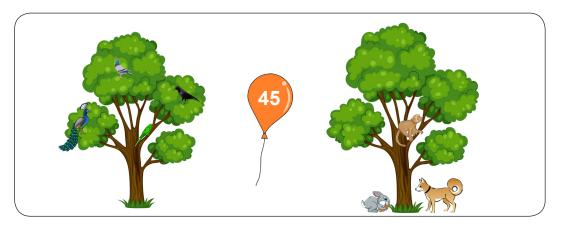


### XIII. Find the missing part and tick on it





#### I. See the given pictures and answer the questions



- 1. Name the birds on the tree
- 2. Who is sitting under the tree?
- 3. What is the rabbit doing?
- 4. What is the colour of the balloon?
- 5. Read the number written on the balloon.
- 6. Recite 4 lines of any rhyme in your mother tongue.
- 7. Show any five organs in your body and name them.

#### II. Read the words and connect with the pictures

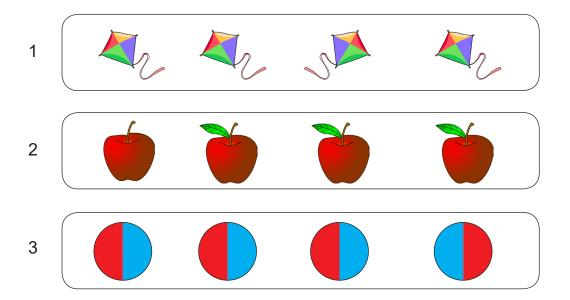




### III. Write the missing letters



#### IV. Odd one out. One is different from others. Tick on it



## V. Tick on the biggest number in the following



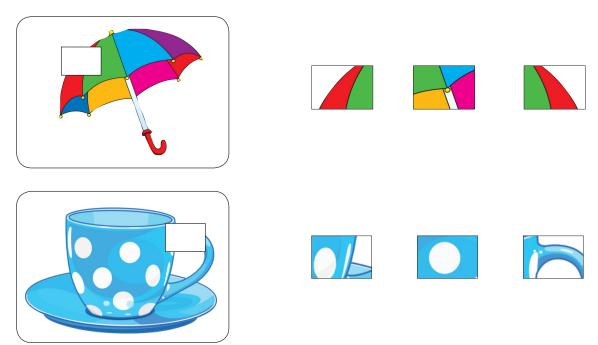
### VI. Tick on the smallest number in the following



## VII. Tick on the figure that is matching to the picture in the box



## VIII. What replaces the missing part?



## IX. Which figure gives the correct answer? Tick on it

1. **4+3 = 8 6 7**2. **5+4 = 8 9 10**