


- Instructions to the examiners:
- 1. Instruct all the kids to sit.
- 2. Call one kid at a time to the examiners table and write his/her name, Reg. No. and School name on the question paper.
- 3. Complete the oral questions (Q. No. 1-10) and put marks in the question paper.
- 4. Explain each question one by one and ask them to answer.
- 5. Please DO NOT GIVE marks for Q. No. 11-38
- 6. When all the questions are finished, collect the question paper and sign on it.

## **Section 1 - Oral Questions**

Look at the images and answer the questions

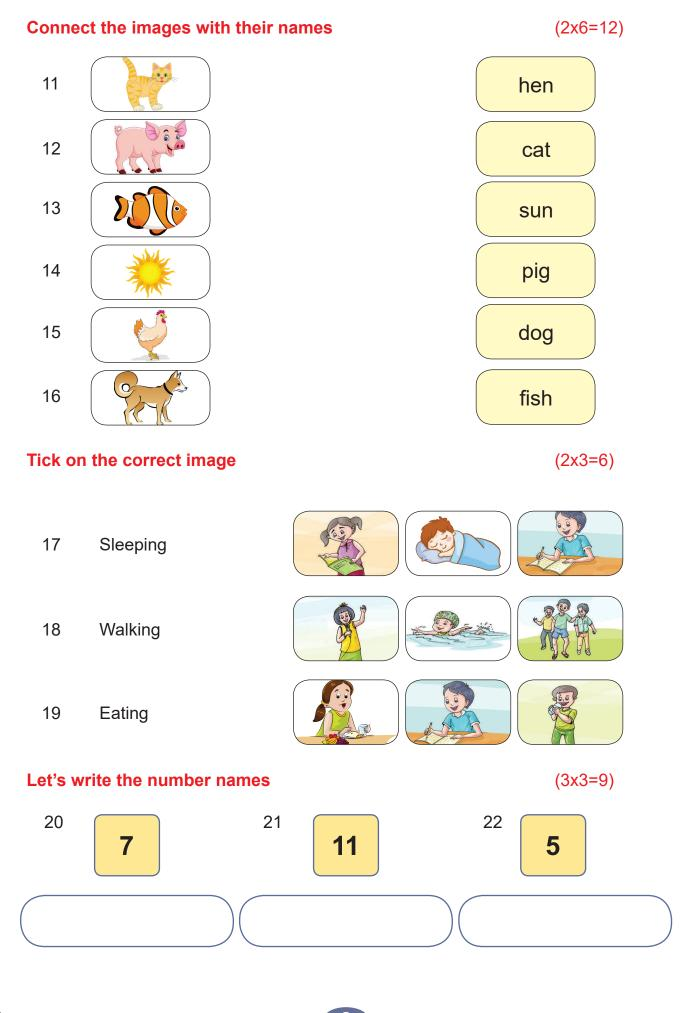
(2x10=20)

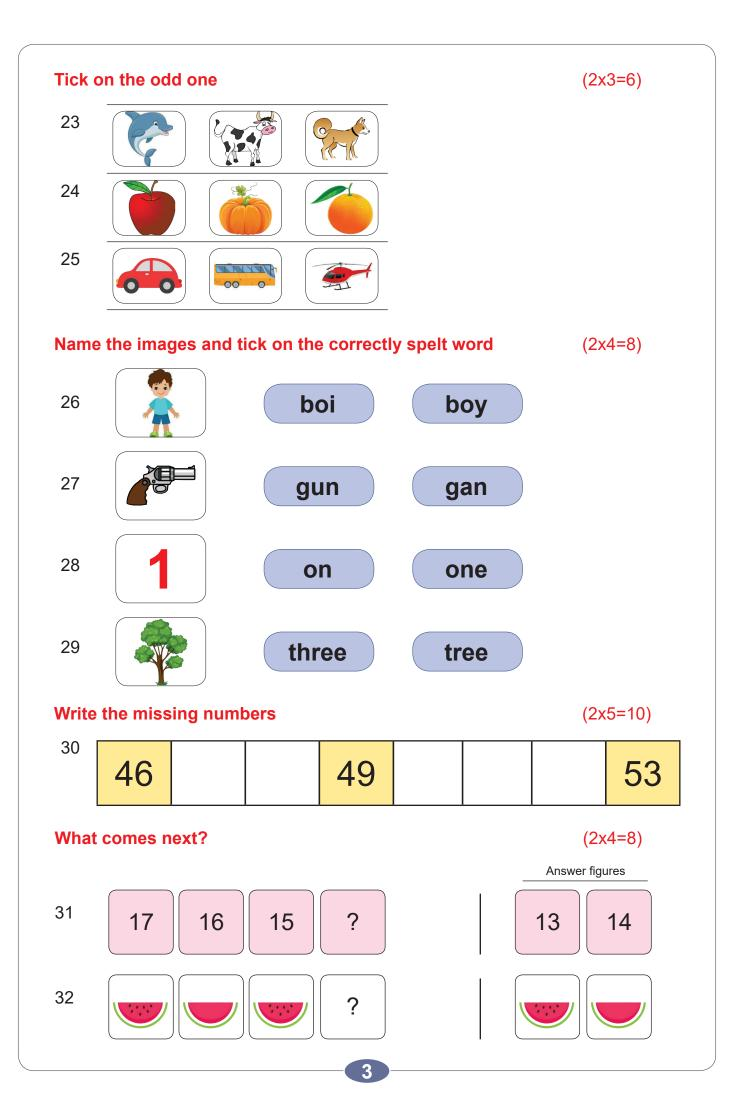


- 1. What day is today?
- 2. How many wheels does a car have?
- 3. What is the baby of a cat called?
- 4. What is the girl doing?
- 5. Name any 2 vegetables
- 6. Read the number on the board
- 7. Name any 2 water animals
- 8. The baby of a hen is called .....
- 9. Who is sitting under the tree?
- 10. Recite 4 lines of any rhyme

	$\overline{)}$

Marks





Let's copy the sentences	(2½x2=5)	
<sup>33</sup> A big tree		
Answer:		
<sup>34</sup> Two red dots		
Answer:		
Two of the following figures are same, tick on them	(2 marks )	
35		
Tick on the smallest number in each set(2x2=4)		
<sup>36</sup> <b>47 33 42 29</b>		
37 26 35 14 19		
Complete the picture and colour it	10 Marks	